

Guadalupe County Treasurer's Monthly and Investment Report

For the Month Ended January 31, 2023

Submitted by Honorable Linda Douglass Guadalupe County Treasurer

Table of Contents

Treasurer's Monthly Report

Treasurer's Letter of Transmittal

Certification by County Treasurer	Page 3
Affidavit	Page 4
Statement of Receipts and Disbursements & Investments	Page 5-5(a)
Debt Service Schedule	Page 6
Monthly Departmental Revenues FY 22/23	Page 7
County Sales and Use Tax Comparison Summary 2022/2023	Page 8
Departmental Compensatory Time Liability Report	Page 9
Payroll History Report	Page 10
TCDRS Monthly Report	Page 11
Annual Juror Donations and Charities	Page 12
Treasurer's Investment Report	
General Statement	Page 13
Cash Balances	Page 14
Collateral Adequacy	Page 14
Investment Strategy	Page 14-15
Description of Investment Instruments	Page 16
Portfolio by Type of Investment	Page 17
Interest Rates History by Month and Year	Page 18
Interest Earnings by Fund	Page 19
General Ledger Bank Reconciliations Cash in Bank	Page 20
Guadalupe County Investment Portfolio	Page 21
Guadalupe County Agency Portfolio	Page 22
Guadalupe County Account Statement TEXAS CLASS	Page 23

Page 2



June 6, 2023

To: County Judge Kyle Kutscher and Commissioners' Court

From: Honorable Linda Douglass, Guadalupe County Treasurer

Re: Treasurer's Monthly and Investment Report Ending January 31, 2023

Honorable Members of the Commissioners' Court:

This report was prepared by the County Treasurer and is hereby submitted to Commissioners' Court in order to meet statutory requirements as required by the Texas Local Government Code Section 114.026, money received and disbursed; debts due to and owed by the county; and all other proceedings in the County Treasurer's office for the period from January 1, 2023 thru January 31, 2023.

In accordance with the provisions of Government Code 2256.023, the Public Funds Investment Act, which require at least quarterly reporting of investment transactions for county funds to the Commissioners' Court. The investments held in Guadalupe County's portfolio comply with the Public Funds Investment Act and Guadalupe County Investment Policy and Strategies.

The books and accounts of the County Treasurer are available to Commissioners' Court for inspection and examination, as desired. This report is also filed with the County Clerk as the official Records Management Officer for Guadalupe County.

Should you have any questions concerning the information provided in this report or request for additional information, please feel free to contact me at (830) 303-4188, ext. 1338 or by email at lindad@co.guadalupe.tx.us.

Respectfully Submitted,

Linda Douglass

Honorable Linda Douglass, CCT, CIO Guadalupe County Treasurer

CERTIFICATION BY COUNTY TREASURER

THE STATE OF TEXAS

§

COUNTY OF GUADALUPE

§

June 6, 2023


I, the undersigned, County Treasurer of Guadalupe County, Texas, do hereby swear and affirm that the attached Guadalupe County Treasurer's Monthly and Investment Report to be a true and correct statement, to the best of my knowledge, of all accounts under the control of Guadalupe County Treasurer for the month ended January 31, 2023.

Honorable Linda Douglass, CCT, CIO Guadalupe County Treasurer

THE STATE OF TEXAS
THE COUNTY OF GUADALUPE

This instrument was sworn and subscribed before me on this 30th day of May, 2023.

Seal



Musha Palamaren
Notary Public

999

A F F I D A V I T COUNTY TREASURER'S MONTHLY AND INVESTMENT REPORT FOR THE MONTH ENDED January 31, 2023

WHEREAS, in accordance with Section §114.026 of the Texas Local Government Code, the County Treasurer shall make a detailed report of money received and disbursed; debts due to and owed by the county, and all other proceedings in the Treasurer's office shall be presented at the regular meeting of the Commissioners Court.

We the undersigned hereby certify and approve to the best of our knowledge and belief, that the attached information is a true and a complete list of all amounts received and paid from each fund since the County Treasurer's preceding report, and any balance remaining in the Treasurer's hand on the said 31st day of January 2023.

FURTHER, the amount of cash and other assets that were in the custody of the County Treasurer at the time of the examination was **\$161,917,741.20** as the Guadalupe County Investment Officer. This report has been prepared in compliance with the Local Government Code 116.112 and in accordance with Government Code, Subchapter A, Chapter 2256, of the Public Funds Investment Act.

THEREFORE, In accordance with Texas Local Government Code Section 114.026 and Section 116.112, I hereby submit my January 2023 reports as required by law for the Guadalupe County Commissioners' Court review and approval.

Submitted by:

Honorable Linda Douglass, Guadalupe County Treasurer

APPROVED this 6TH day of June 2023

Kyle Kutscher County Judge

Greg Seidenberger Commissioner Pct. 1

Michael Carpenter Commissioner Pct. 3 ATTEST:

Teresa Kiel County Clerk

Drew Engelke Commissioner Pct. 2

Stephen Germann' Commissioner Pct. 4

A complete detail copy of the Treasurer's Report is available in the County Treasurer's office or an official copy may be purchased at the County Clerk's office. The County Clerk is the official custodian of the Commissioners Court records.

GUADALUPE COUNTY, TEXAS Combined Statement of Receipts & Disbursements

From Date: 1/1/2023 - To Date: 1/31/2023

Fund	Description	Beginning Balance	Total Debits	Total Credits	Ending Balance
100	GENERAL FUND	\$2,750,209.92	\$31,560,429.57	\$29,552,360.82	\$4,758,278.67
200	ROAD & BRIDGE FUND	\$653,676.56	\$1,037,199.77	\$674,896.98	\$1,015,979.35
201	CETRZ FUND	\$0.00	\$0.00	\$0.00	\$0.00
400	LAW LIBRARY FUND	\$67,824.87	\$6,932.68	\$1,435.00	\$73,322.55
403	SHERIFF'S STATE	\$48,146.05	\$18,575.46	\$42.77	\$66,678.74
405	SHERIFF'S FEDERAL	\$89,037.21	\$36,011.49	\$0.00	\$125,048.70
408	FIRE CODE INSPECTION	\$399,863.11	\$21,528.18	\$10,210.42	\$411,180.87
409	SHERIFF'S DONATION	\$9,922.78	\$0.00	\$1,312.06	\$8,610.72
410	COUNTY CLERK	\$192,425.18	\$24,442.50	\$49,979.73	\$166,887.95
411	CO. CLERK RECORDS	\$193,985.51	\$24,350.06	\$0.00	\$218,335.57
412	COUNTY RECORDS	\$71,419.33	\$1,375.87	\$4,820.00	\$67,975.20
413	VITAL STATISTICS	\$26,128.57	\$550.00	\$0.00	\$26,678.57
414	COURTHOUSE SECURITY	\$190,949.41	\$9,622.59	\$1,977.65	\$198,594.35
415	DISTRICT CLERK	\$26,555.22	\$78.91	\$0.00	\$26,634.13
416	JUSTICE COURT	\$126,949.48	\$2,362.31	\$4,471.49	\$124,840.30
417	CO & DIST COURT	\$32,400.36	\$207.98	\$0.00	\$32,608.34
418	JP JUSTICE COURT	\$11,417.71	\$71.03	\$158.94	\$11,329.80
420	SURPLUS FUNDS	\$113,092.39	\$5,472.65	\$166.89	\$118,398.15
422	HAVA	\$5,044.85	\$0.00	\$0.00	\$5,044.85
430	COURT REPORTER	\$72,835.08	\$4,991.25	\$2,400.00	\$75,426.33
431	FAMILY PROTECTION	\$83,127.74	\$94.58	\$0.00	\$83,222.32
432	DIST CLK RECORDS	\$41,815.76	\$79.91	\$0.00	\$41,895.67
433	COURT RECORDS	\$15,670.40	\$119.72	\$0.00	\$15,790.12
435	ALTERNATIVE DISPUTE	\$38,671.27	\$3,768.51	\$0.00	\$42,439.78
436	COURT-INITIATED	\$51,021.99	\$1,320.00	\$900.00	\$51,441.99
437	CHILD SAFETY	\$18,453.82	\$5,710.66	\$0.00	\$24,164.48
439	CHILD WELFARE BOARD	\$45,587.59	\$19.36	\$0.00	\$45,606.95
440	SPECIALTY COURTS	\$75,161.94	\$1,240.66	\$32.07	\$76,370.53
441	TRUANCY PREVENTION	\$76,484.82	\$2,574.99	\$0.00	\$79,059.81
445	CA PRE-TRIAL	\$3,100.00	\$0.00	\$600.00	\$2,500.00
447	COUNTY ATTORNEY	\$1,469.82	\$0.00	\$1,351.17	\$118.65
451	CONSTABLE 1 STATE	\$3,209.30	\$1.36	\$0.00	\$3,210.66
453	CONSTABLE 3 STATE	\$504.34	\$0.76	\$0.00	\$505.10
463	CONSTABLE 3 FEDERAL	\$1,283.59	\$0.00	\$0.00	\$1,283.59
480	HOTEL OCCUPANCY	\$1,310,686.23	\$38,516.64	\$0.00	\$1,349,202.87
498	BAIL BOND SECURITY	\$193,373.55	\$0.00	\$0.00	\$193,373.55
499	EMPLOYEE FUND-GF	\$15,490.04	\$169.81	\$49.94	\$15,609.91
500	SPECIAL VIT INTEREST	\$541.97	\$0.00	\$0.00	\$541.97
501	COUNTY ATTORNEY HOT	\$7,309.28	\$45.00	\$1,354.29	\$5,999.99
505	LAW ENFORCEMENT	\$21,607.52	\$0.00	\$0.00	\$21,607.52
600	DEBT SERVICE	\$36,117.46	\$10.08	\$2,612,532.03	(\$2,576,404.49)
700	CAPITAL PROJECT	(\$1,503,061.70)	\$1,305.10	\$1,227,112.55	(\$2,728,869.15)
701	TAX NOTES	\$289,498.19	\$123.24	\$0.00	\$289,621.43
702	DEPT OF HOMELAND	\$0.00	\$0.00	\$0.00	\$0.00
800	JAIL COMMISSARY	\$595,105.98	\$42,256.13	\$27,602.80	\$609,759.31
850	EMPLOYEE HEALTH	\$544,335.06	\$534,889.96	\$766,279.23	\$312,945.79
855	WORKERS'	\$395,147.26	\$129.16	\$164,788.84	\$230,487.58
					A
Grand	i Total:	\$7,443,596.81	\$33,386,577.93	\$35,106,835.67	\$5,723,339.07

Other Assets Investments

From Date: 1/1/2023 - To Date: 1/31/2023

Fund	Description	Beginning Balance	Total Debits	Total Credits	Ending Balance
100	GENERAL FUND	\$80,184,346.75	\$47,014,278.65	\$35,040,079.30	\$92,158,546.10
200	ROAD & BRIDGE FUND	\$11,215,764.79	\$3,006,499.10	\$500,000.00	\$13,722,263.89
201	CETRZ FUND	\$0.00	\$0.00	\$0.00	\$0.00
400	LAW LIBRARY FUND	\$350,000.00	\$0.00	\$0.00	\$350,000.00
408	FIRE CODE INSPECTION FEE FUND	\$150,000.00	\$0.00	\$0.00	\$150,000.00
410	COUNTY CLERK RECORDS MGMT FUND	\$1,331,527.37	\$656.58	\$0.00	\$1,332,183.95
411	CO. CLERK RECORDS ARCHIVE-GF	\$610,250.82	\$1,046.87	\$0.00	\$611,297.69
412	COUNTY RECORDS MANAGEMENT	\$50,000.00	\$0.00	\$0.00	\$50,000.00
433	COURT RECORDS PRESERVATION-GF	\$55,000.00	\$0.00	\$0.00	\$55,000.00
435	ALTERNATIVE DISPUTE RESOLUTION	\$325,000.00	\$0.00	\$0.00	\$325,000.00
437	CHILD SAFETY FEE-GF	\$150,000.00	\$0.00	\$0.00	\$150,000.00
498	BAIL BOND SECURITY FUND	\$310,000.00	\$0.00	\$0.00	\$310,000.00
600	DEBT SERVICE	\$1,521,200.92	\$869,634.30	\$0.00	\$2,390,835.22
700	CAPITAL PROJECT FUND	\$6,950,000.00	\$0.00	\$0.00	\$6,950,000.00
701	TAX NOTES 2020/2017/2013	\$1,004,179.52	\$2,345.38	\$0.00	\$1,006,524.90
714	RECOVERY FUND GRANTS	\$29,928,161.78	\$113,279.77	\$0.00	\$30,041,441.55
850	EMPLOYEE HEALTH BENEFITS	\$6,574,541.74	\$16,767.09	\$0.00	\$6,591,308.83
Gran	d Total:	\$140,709,973.69	\$51,024,507.74	\$35,540,079.30	\$156,194,402.13

GUADALUPE COUNTY, TEXAS

Debt Service Schedule - Outstanding Debt

CERTIFICATES OF OBLIGATION, SERIES 2013

In May 2013, the Guadalupe County Commissioners Court issued \$5,000,000 in certificates of obligation for the remodeling of the 2nd floor of the Justice Center and for replacing the air conditioning and heating system at the County Jail.

FISCAL YEAR		PRINCIPAL DUE 2/1	INTEREST RATE		NTEREST DUE 2/1		EREST UE 8/1		TOTAL
2021	S	-	1.70%	S	-	S	-	S	_
2022	S	_	1.80%	S	-	S	-	S	-
2023	\$	1,135,000.00	1.90%	\$	10,782.50	S	-	\$	1,145,782.50
	S	1,135,000.00		\$	10,782.50	s	-	S	1,145,782.50

TAX NOTES, SERIES 2017

In June 2017, the Guadalupe County Commissioners Court issued \$8,500,000 in Tax Notes for the purpose of construction, acquiring, purchasing, renovating, equipping, enlarging and improving County-owned facilities and making other County improvements; purchasing personal property, materials, supplies, equipment, machinery, land, and rights-of-way for authorized needs and purposes relating to the aforementioned capital improvements and payment of professional services relating to the aforementioned projects and relating to the issuance of the Notes (the Project)

FISCAL		PRINCIPAL	INTEREST		INTEREST		INTEREST		TOTAL
YEAR		DUE 2/1	RATE		DUE 2/1		DUE 8/1		
2021	S	-	1.425%	\$		\$	-	\$	-
2022	S	-	1.525%	S	-	\$	-	\$	-
2023	S	1,240,000.00	1.700%	\$	33,227.50	\$	22,687.50	\$	1,295,915.00
2024	S	2,420,000.00	1.875%	\$	22,687.50	\$	-	<u>s</u>	2,442,687.50
	S	3,660,000.00		\$	55,915.00	<u>\$</u>	22,687.50	<u>\$</u>	3,738,602.50

TAX NOTES, SERIES 2020

In November 2020, the Guadalupe County Commissioners Court issued \$8,500,000 in Tax Notes. These Tax Notes were issued for the purposes of constructing, purchasing, renovating, equipping, enlarging, and improving County facilities, and purchasing personal property, materials, supplies, equipment, machinery, land, and rights-of-way for authorized needs and purposes relating to the aforementioned capital improvements and professional services relating to the aforementioned projects.

FISCAL		PRINCIPAL	INTEREST		INTEREST		INTEREST		TOTAL
YEAR		DUE 2/1	RATE		DUE 2/1		DUE 8/1		
2021				\$	-	\$	-	S	-
2022	\$	-	0.536%	\$	-	\$	-	\$	-
2023	S	160,000.00	0.564%	\$	33,522.03	\$	33,070.83	S	226,592.86
2024	\$	175,000.00	0.591%	S	33,070.83	\$	32,553.70	S	240,624.53
2025	S	2,610,000.00	0.692%	\$	32,553.70	\$	23,523.10	\$	2,666,076.80
2026	S	2,670,000.00	0.793%	\$	23,523.10	\$	12,936.55	S	2,706,459.65
2027	S	2,735,000.00	0.946%	S	12,936.55	\$	-	\$	2,747,936.55
	s	8,350,000.00		s	135,606.21	S	102,084.18	S	8,587,690.39
	3	8,350,000.00		3_	135,000.21	3_	102,084.18	3	8,387,030.3

Total Debt Outstanding as of 10/01/2022	\$ 13,145,000.00
Less scheduled principal payments for FY23	\$ (2,535,000.00)
Total Debt Outstanding as of 09/30/2023	\$ 10,610,000.00

Monthly Departmental Revenues for the Fiscal Year October 1, 2022 to September 30, 2023

	(Oct-22-Dec-22 Totals	Jan-23	REVENUE YEAR-TO- DATE	
ADULT DETENTION CENTER	\$	203,215.61	\$ 73,460.98	\$	276,676.59
BINGO	\$	42,488.98	\$ 13,200.88	\$	55,689.86
CO ATTORNEY	\$	1,993.30	\$ 1,384.60	\$	3,377.90
CONSTABLE 1	\$	13,220.29	\$ 6,947.91	\$	20,168.20
CONSTABLE 2	\$	13,572.23	\$ 5,470.16	\$	19,042.39
CONSTABLE 3	\$	5,869.33	\$ 2,598.42	\$	8,467.75
CONSTABLE 4	\$	7,401.42	\$ 3,968.94	\$	11,370.36
COUNTY CLERK-CIVIL	\$	67,375.56	\$ 21,319.96	\$	88,695.52
COUNTY CLERK-CCL AND CCL2	\$	69,146.20	\$ 29,610.90	\$	98,757.10
COUNTY CLERK-DEEDS/VITALS	\$	414,635.03	\$ 146,102.88	\$	560,737.91
COUNTY CLERK-TPW	\$	449.00	\$ 78.00	\$	527.00
DISTRICT CLERK-CIVIL	\$	195,446.76	\$ 66,003.32	\$	261,450.08
DISTRICT CLERK-CCM	\$	44,984.06	\$ 24,304.92	\$	69,288.98
ELECTIONS	\$	27,350.40	\$ 60,199.21	\$	87,549.61
ENVIRONMENTAL HEALTH	\$	40,350.00	\$ 16,150.00	\$	56,500.00
FIRE MARSHAL	\$	108,136.77	\$ 5,574.98	\$	113,711.75
NON-DEPARTMENTAL *	\$	349,718.62	\$ 107,804.62	\$	457,523.24
HOTEL OCCUPANCY TAX	\$	50,533.46	\$ 38,516.64	\$	89,050.10
JUSTICE OF THE PEACE, PCT. 1	\$	270,782.48	\$ 106,789.39	\$	377,571.87
JUSTICE OF THE PEACE, PCT. 2	\$	47,911.97	\$ 24,645.01	\$	72,556.98
JUSTICE OF THE PEACE, PCT. 3	\$	28,646.30	\$ 10,208.78	\$	38,855.08
JUSTICE OF THE PEACE, PCT. 4	\$	93,662.91	\$ 30,164.46	\$	123,827.37
JUVENILE PROBATION	\$	118,060.98	\$ 82,566.00	\$	200,626.98
ROAD AND BRIDGE	\$	1,429.70	\$ 550.00	\$	1,979.70
SHERIFF'S DEPARTMENT	\$	49,055.64	\$ 50,656.07	\$	99,711.71
TAX OFFICE	\$	45,578,769.98	\$ 24,730,145.34	\$	70,308,915.32
TREASURER'S OFFICE	\$	738.03	\$ 510.00	\$	1,248.03
TOTAL MONTHLY REVENUES	\$	47,844,945.01	\$ 25,658,932.37	\$	73,503,877.38
*NON-DEPARTMENTAL include					
MIXED BEVERAGE	\$	20,409.81			
BLUEBONNET TRAILS	\$	87,225.00			
ACCENT FOOD	\$	169.81			

GUADALUPE COUNTY SALES TAX COLLECTIONS COMPARISON FY2022 / FY2023



Month Collected / Month Remitted	FY 2022	Month Collected / Month Remitted	FY 2023		/ 2022 / 2023 et Difference	Comparable Monthly % Change Increase/Decrease
October / December	\$ 878,902.00	October / December	\$ 1,067,710.00	\$	188,808.00	21.48%
November / January	\$ 1,013,843.00	November / January	\$ 1,161,591.00	1000	147,748.00	14.57%
December / February	\$ 1,287,019.00	December / February	\$ NEW RESIDENCE STREET	\$	262,354.00	20.38%
January / March	\$ 959,015.00	January / March	\$ 1,112,801.00	\$	153,786.00	16.04%
February / April	\$ 857,736.00	February / April	\$ -	\$		0.00%
March / May	\$ 1,206,614.00	March / May	\$ -	\$	-	0.00%
April / June	\$ 1,042,017.00	April / June	\$ -	\$	-	0.00%
May / July	\$ 1,233,986.00	May / July	\$ -0	\$	-	0.00%
June / August	\$ 1,295,150.00	June / August	\$ -	\$	-7	0.00%
July / September	\$ 1,084,712.00	July / September	\$ -	\$	-	0.00%
August / October	\$ 1,188,387.00	August / October	\$	\$	-	0.00%
September / November	\$ 1,181,209.00	September / November	\$ -	\$	-	0.00%
Total Payments Received:	\$ 13,228,590.00	Total Payments Received:	\$ 4,891,475.00	\$	752,696.00	

**Note - Sales Tax is paid two months in arrears from Texas Comptroller of Public Accounts.

SALES TAX BY FISCAL YEAR 5 YEAR TREND BUDGET vs ACTUAL

Real Particular Inches	FY 2019		FY 2020	FY 2021	FY 2022	FY 2023	
BUDGET	\$	7,400,000	\$7,800,000	\$7,020,000	\$9,576,000	\$11,400,000	
ACTUAL	\$	8,158,940	\$10,723,612	\$10,723,612	\$13,228,590	\$4,891,475	



Compensatory Time Liability Report

As of 01/31/2023

Primary Department	Rate	Compensatory Time
400 - COUNTY JUDGE	\$546.67	18.9750
401 - COMMISSIONERS COURT	\$275.00	12.5000
403 - COUNTY CLERK	\$1,166.15	59.9600
405 - VETERANS' SERVICE OFFICER	\$229.19	10.7500
426 - COUNTY COURT-AT-LAW	\$10.80	0.3750
427 - COUNTY COURT-AT-LAW NO. 2	\$2,960.23	102.7500
430 - BOND OFFICE/MAGISTRATE	\$63.75	3.7500
439 - 456TH DISTRICT COURT	\$3.60	0.1250
450 - DISTRICT CLERK	\$1,974.72	97.6300
451 - JUSTICE OF THE PEACE, PRECINCT 1	\$1,649.85	85.0200
452 - JUSTICE OF THE PEACE, PRECINCT 2	\$107.89	5.2500
453 - JUSTICE OF THE PEACE, PRECINCT 3	\$1,564.56	61.2500
454 - JUSTICE OF THE PEACE, PRECINCT 4	\$402.31	17.6250
475 - COUNTY ATTORNEY	\$970.26	41.6650
490 - ELECTIONS ADMINISTRATION	\$20,555.23	896.1250
493 - HUMAN RESOURCES	\$2,456.27	105.6250
495 - COUNTY AUDITOR	\$5,689.37	195.3750
496 - PURCHASING	\$402.19	15.2500
497 - COUNTY TREASURER	\$1,163.16	41.1300
499 - TAX ASSESSOR-COLLECTOR	\$5,765.20	234.5300
503 - MIS DEPARTMENT	\$4,405.36	126.9150
516 - BUILDING MAINTENANCE	\$572.82	30.3400
545 - FIRE MARSHAL	\$6,652.58	238.7500
554 - CONSTABLE, PRECINCT 4	\$723.75	24.1250
562 - HIGHWAY PATROL	\$1,387.43	56.6250
570 - ADULT DETENTION CENTER (JAIL)	\$2,462.68	99.1250
600 - CSCD (ADULT PROBATION)	\$5,573.00	267.5000
620 - ROAD & BRIDGE	\$12,370.80	433.8300
635 - ENVIRONMENTAL HEALTH	\$462.02	21.7040
637 - ANIMAL CONTROL	\$2,636.34	114.7750
665 - AGRICULTURE EXTENSION SERVICE	\$418.83	16.6600
672 - JUVENILE PROBATION	\$11,586.02	431.0100
673 - JUVENILE DETENTION	\$4,433.19	135.8650
Grand Totals	\$101,641.20	4,002.8840



Pay	roll	His	ton	v T	ota
	11011	1113		, ,,	ou

Payroll History Total					
Hours Description	Hours	Gross	Withholdings and Deductions		Gross Base
ADMIN LEAVE - ADMINISTATIVE LEAVE ADMIN PAY - ADMINISTRATIVE PAY	303.2500	6,104.05	Gross	2,995,311.90	2 625 400 24
ADV JAILER-HRLY - Advanced Jailer-Hourly	29.0000 .0000	703.09 800.00	Federal Income Tax FICA		2,625,409.21 2,842,233.37
ADV PO APPOINTED - Advanced Peace Officer	.0000	100.00	Medicare		2,842,233.37
Appointed					
ADV PO ELECTED - Advanced Peace Officer Elected ADV PO HOURLY - Advanced Peace Officer Hourly	.0000	100.00 2,250.00	Adult Probation Post Tax	424.98	.00
ADV TELE-HOURLY - Advanced Telecommunicator-	.0000	2,250.00	Adult Probation Pre Tax Aflac Accident	4,559.03 6,488.74	.00.
HRLY	.0000	270.00	Ariac Accident	0,400.74	.00
AUTO APPOINTED - Auto Allowance Appointed	.0000	1,166.66	Aflac Cancer	210.42	.00
AUTO ELECTED - Auto Allowance Elected Officials	.0000	5,200.01	AFLAC CRITICAL ILLNESS	8,445.13	.00
BALLOT BOARD - Ballot Board for Elections	50.7500	609.00	Aflac Hospital	4,493.85	.00
CELL PHONE APPT - Cell Phone Appointed	.0000	60.00	BCBS DB LONG-TERM DISABILITY	4,179.27	.00
CELL PHONE ELECT - Cell Phone Elected CELL PHONE HRLY - Cell Phone Hourly	.0000	300.00	BCBS DB TERM LIFE	4,524.06	.00.
CENTRAL CNT HRLY - Central Count Hourly	5.0000	420.00 50.00	Child Support CHILD SUPPORT	10,046.69 470.76	.00
CHS - Courthouse Security	64.5000	1,626.45	CPI Flexible Spending Acct	23,776.93	.00
COMP IN OT - Comp Earned Overtime	104.0000	.00	CPI FSA Dependent Care	1,249.96	.00
COMP IN ST - Comp Earned Straight Time	273.7500	.00	Dental EE+CH	5,715.00	.00
COMP USED - Comp Used	892.0050	21,743.56	Dental EE+Fam	7,552.50	.00
COMP USED TEMP - Comp Used Temporary	1.0000	12.50	Dental EE+SP	4,187.50	.00
CORR - Correct Prior Pay	.0000	73.22	Dental EO	5,748.00	.00
DELIVERY FEE - Election Judge Delivery Fee	.0000	92.50	Medical EE+CH	24,753.00	.00
DIST JUDGE SUPP - District Judge Supplement	.0000	1,400.00	Medical EE+Fam	28,268.00	.00
DRIVER/ROVER - Driver/Rover Elections	15.5000	186.00	Medical EE+SP	14,496.00	.00
DWI-ED - Adult Probation Instructor DWI ELECTIONS SET UP - ELECTIONS SET-UP FEE	.0000	729.00	MISC PR DEDUCTIONS	300.00	.00
EVC - Early Voting Clerk	.0000 406.0000	48.00 4,060.00	Nationwide Deferred Comp	3,729.06 5,939.00	.00.
HB2073FT HR - HB2073 Full Time Hourly	104.0000	2,921.36	Property Tax Escrow Accounts Retirement Hrly/Sal	5,939.00 9,847.88	140,684.28
HOT CHECK SUPP - Hot Check Account Supplement	.0000	618.02	Retirement-Biweekly		2,826,702.89
HP - Holiday Pay	7,120.0000	163,007.68	Retirement-Monthly Payroll	315.00	4,500.00
HP PT - HOLIDAY PAY PT	28.0000	387.72	United Way	19.68	.00
HPLAW - Holiday Pay Law Enforcement	5,584.0000	153,172.48	UNUM Short-Term Disability	(24.36)	.00
HRLY - Hourly	70,357.7500	1,755,304.41	Valic Deferred Comp	12,440.00	.00
INT JAILER-HRLY - Intermediate Jailer-Hourly	.0000	160.00	Valic Roth 457(b)	80.00	.00
INT PO HOURLY - Intermediate Peace Off-Hourly	.0000	800.00	Vision EE Only	2,576.98	.00
JDO-SUPP - Juv Det Officer Cert Supprint	.0000	5,465.34	Vision EE+CH	1,373.52	.00
JPO CHIEF CERT - JPO Certification Pay for Chief	.0000	235.58	Vision EE+FAM	2,272.55	.00
JPO-SUPP - JPO Certification Pay	.0000 210.7500	3,062.54 2,331.50	Vision EE+SP	1,385.80	.00
JUDGES/CLERK - Elections Judges/Clerks JURY - JURY DUTY	7.5000	131.25	Net	\$2,102,909.67	
JUV BOARD - Juvenile Board Salary	.0000	1,200.00	Benefits Medical Contribution	481,390.00	
JUV MEALS - Juvenile Meals other than trng	.0000	80.00	RETIREMENT BI-WEEKLY PAYROLL	361,263.11	
LWOP - Leave Without Pay	937.7500	.00	RETIREMENT MONTHLY PAYROLL	575.10	
MASTER JAILER-HR - Master Jailer Hourly	.0000	1,120.00	RETIREMENT SALARY PAYROLL	17,968.92	
MASTER PO HRLY - Master Peace Officer Hourly	.0000	9,600.00	Total	\$861,197.13	
MASTER PO-ELECTE - Master Peace Officer-Elected	.0000	800.00			
MASTER TELE-HRLY - Master Telecommunicator-Hrly	.0000	660.00			
ANTI YEARY AND	20.0000	767.50			
MILITARY - Military Leave With Pay OT - Overtime	30.0000	767.58			
OT FLSA REG - Regular Overtime	1,786.2500 .0000	43,922.97 22,539.88			
OT ST - Overtime Straight Time	155.2500	3,576.79			
PERS USED - Personal Time Used	91.0000	1,905.14			
PT - Part Time Employee	4,442.5000	82,129.62			
SAL APPOINTED - Salary Appointed Officials	.0000	94,927.68			
SAL ELECTED - Salary Elected Officials	.0000	137,466.21			
SALARY - Salary	.0000	238,428.59			
SERT OFFICER - SERT Officer	.0000	800.00			
SICK ACCRUED - Sick Time Accrued	3,518.7422	.00			
SICK LOST - Sick Lost	245.4165	.00			
SICK SALARY - Sick Salaried Employee	44.0000	.00			
SICK UNUSED - Sick Year end Rollover	173.5625	.00			
SICK USED - Sick Time Used SICK USED PT - SICK USED PT	2,404.0000 66.2500	60,367.20 1,217.84			
SIGN-ON/RECRUIT - SIGN-ON/RECRUITMENT	.0000	1,500.00			
STATE SUPP - State Supplement Elected	.0000	2,100.00			
TEMP - Temporary Employee	254.0000	3,132.89			
UNIFORM RENTAL - Uniform Rental Non Cash Use	.0000	750.38			
Fee					
VAC ACCRUED - Vacation Accrued	4,331.3898	.00			
VAC LOST - Vacation Lost	26.1538 164.0000	.00			
	104.0000				
VAC UNUSED - Vacation Vear End Rollover		nn			
VAC UNUSED - Vacation Year End Rollover	1,739.3163	.00 142,082.92			
VAC UNUSED - Vacation Year End Rollover VAC USED - Vacation Used-hourly		.00 142,082.92 486.00			
VAC UNUSED - Vacation Year End Rollover	1,739.3163 5,379.8077	142,082.92			
VAC UNUSED - Vacation Year End Rollover VAC USED - Vacation Used-hourly VAC USED PT - VAC USED PT	1,739.3163 5,379.8077 27.0000	142,082.92 486.00			
VAC UNUSED - Vacation Year End Rollover VAC USED - Vacation Used-hourly VAC USED PT - VAC USED PT VEHICLE - Vehicle Non Cash Use Fee	1,739.3163 5,379.8077 27.0000 .0000	142,082.92 486.00 1,101.00			
VAC UNUSED - Vacation Year End Rollover VAC USED - Vacation Used-hourly VAC USED PT - VAC USED PT VEHICLE - Vehicle Non Cash Use Fee WC Medical - Medical Admin Leave	1,739.3163 5,379.8077 27.0000 .0000 40.2500	142,082.92 486.00 1,101.00 1,157.07			



Texas County and District Retirement System

TCDRS-3A Revised 3/05

Retirement Contribution Certification

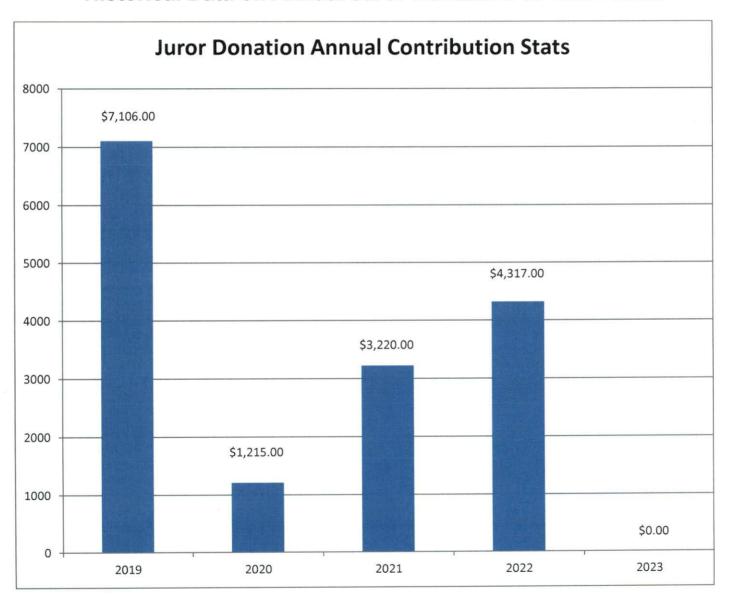
Employer Name	Guadalupe County			Employer Numbe	r 👱	193
Contact Person	Terri B Troncoso			Telephone Numb	er _	830-303-4188 ext. 1374
	D			la = 00		
	Reporting	Month/Year		Jan-23		
	rue and complete report of ent System for the above en		nt contril	outions required I	by the	Texas County
Junda	Douglass			COUNTY TREAS	URER	
Signature of Authoriz	zed Official			Title		
		Calculation	of Funds	i		
Employee Deposits						
Employee Deposits Gr	and Total					\$208,032.10
Employer Contribution	ons					
	Employee Deposits Grand Total	Employee De Rate	eposit	Employer Contrib Rate	ution	
Employer Contribution	208,032.10	7%		12.78%		\$379,807.13
Optional Group						
Term Life	208,032.10	0%		0.00%		\$0.00
Monthly Adjustment	Report Totals from TCDRS	-3B				
Total Employee Depos	•		\$	0.00		
Total Employer Contrib Total Optional Group 1		-		0.00		
Total Optional Group 1				5.00	_	20.00
	Total Adjustments				L	\$0.00
Overpayments/Under	rpayments from Previous F	Reports				
Add or Subtract Payme	ent Variances from Prior Rep	port				\$0.00
	Total Funds Due					\$587,839.23
	TOTAL FUNDS SUBMITTED Difference	ED			-	\$587,839.23 \$0.00
	Dille Gille					Ψ0.00

Annual Juror Donations and Charities

Jurors are able to donate all or part of their pay to the following charities:

- Court Appointed Special Advocates (CASA)
- Guadalupe County Child Welfare Service
- Guadalupe County Crime Stoppers
- Guadalupe Valley Family Violence Shelter
- Guadalupe County Children's Advocacy Center
- > Texas Victims Compensation Fund
- Veterans Court Program

Historical Data on Annual Juror Donations to Non-Profits



AS OF 1/31/2023

Treasurer's Investment Report



SUBMITTED TO: COMMISSIONERS' COURT, GUADALUPE COUNTY BY: HONORABLE LINDA DOUGLASS, COUNTY TREASURER

This report is prepared in accordance with the provisions of Government Code 2256.023, The Public Funds Investment Act, which requires at least quarterly reporting of investment transactions for county funds to the Commissioners' Court. The investments held in Guadalupe County's portfolio comply with the Public Funds Investment Act and the County's Investment Policy and Strategies.

General Statement

This report summarizes the County's Investment Portfolio position and performance for the month ended January 31, 2023.

Funds of Guadalupe County will be invested in accordance with federal and state laws and within the boundaries of the Investment Policy. Investments shall be made with judgment and care under circumstances then prevailing-which persons of prudence, discretion, and intelligence exercise in the management of their affairs, not for speculation, but for investment, considering the probable safety of their capital as well as the probable income to be derived. The first and foremost consideration of all Guadalupe County investment transactions is the suitability of the investment to the financial requirements of the County. Guadalupe County will invest according to investment strategies for each fund as they are adopted by Commissioners' Court resolution in accordance with PFIA 2256 of the Texas Government Code.

Currently, the County's investments are made utilizing Texas Class Investment Pool, Certificates of Deposit, Brokerage Certificates of Deposit, and Money Market Funds. Pools combine the cash of participating jurisdictions and invest the assets in securities otherwise allowed under state law as regarding government investments. During the current 2022-2023 fiscal year, interest earnings year to date totaled \$1,067,135.00 as of January 31, 2023 (See "Interest Earnings by Fund" schedule on page 19). These interest earnings include interest earned on First United Bank Accounts, Schertz Money Market Accounts, Certificates of Deposit, and Texas Class Investment Pool.

Cash Balances

"Cash balances" are the dollar amounts in a checking account that can be transferred, invested, used to pay down debt, or left in the account for compensation purposes. The total available cash balances on-hand in First United Bank, Schertz Bank & Trust, and Texas Class as of January 31, 2023 was \$92,242,273.00. (See "Cash Balances" schedule on page 20). Balances in Texas Class and Certificates of Deposit made up 82% of all invested monies. Cash balances in First United Bank and Schertz Bank and Trust bank accounts are monitored daily.

Collateral Adequacy

Collateral on cash balances and investments was adequate during the month. Collateral pledged as of January 31, 2023, is as follows: First United Bank FHLB Letters of Credit pledged plus FDIC insurance was \$85,893,984,000.00 Schertz Bank and Trust FHLB Letters of Credit pledged plus FDIC insurance was \$31,000,000.00, Marion State Bank collateral pledged plus FDIC insurance held in Safekeeping by Frost Bank is \$6,666,920.00.

Investment Strategy

In accordance with the Public Funds Investment Act, Guadalupe County Investment Strategies shall address the following priorities:

- Understanding of the suitability of the investment to the financial requirements of the County;
- Preservation and safety of principal;
- Liquidity:
- Marketability of the investment if the need arises to liquidate the investment before maturity;
- Diversification of the investment portfolio; and
- Yield

A portion of the operating portfolio will be used to invest funds in Texas Class Investment Pool and Money Market Funds. Available funds can be invested in highly liquid short-term Treasury Bills, Agency Discount Notes, US Government Bonds, and Certificates of Deposit with a stated maturity of thirty-six (36) months or less when their yield exceeds Texas Class or Money Market Fund Rates. The dollar-weighted average maturity of 365 days or less will be calculated using the stated final maturity dates of each security.

Guadalupe County will attempt to diversify its investments to help ensure the financial security and optimum liquidity of funds while achieving the maximum yield adhering to the County Investment Policy and state laws.

Monies will continue to be invested in a positive manner based on the cash flow needs of Guadalupe County. Investments are made with the intention of holding to maturity, but with the ability to liquidate should funds be needed at any time. As always, we remain focused on safety, liquidity, and then yield.

We will avoid speculative investing and maintain the highest professional and ethical standards as custodians of the public trust.

This report has been prepared in compliance with the Local Government Code 116.112 and Government Code, Subchapter A, Chapter 2256, Public Funds Investment Act.

June 6, 2023 Submitted by:

Honorable Linda Douglass, CCT CIO, Guadalupe County Treasurer

Jacqueline Zambrano, CIO Assistant County Treasurer

DESCRIPTION OF INVESTMENT INSTRUMENTS

Descriptions of the different instruments are as follows:

<u>Certificates of Deposit</u> - A deposit of funds, in a bank or savings and loan association, for a specified term that earns interest at a specified rate or rate formula. CD's may be secured or unsecured. They may be for terms as short as 1 week or as long as or longer than 10 years.

<u>Commercial Paper -</u> Unsecured, short-term promissory notes issued by corporations for specific amounts and with specific maturity dates. Commercial Paper may be sold on a discount basis or may bear interest. Terms can be as short as 1 day and usually do not exceed 270 days

<u>Discount Notes</u> – Securities that do not pay periodic interest. Investors earn the difference between the discount issue price and the full face value paid at maturity.

<u>Fair Value</u> – the amount at which a financial instrument could be exchanged in a current transaction between willing parties, other than in a force or liquidation sale.

<u>Federal Agencies</u> – were created to provide credit to various sectors of the economy. They include the issuance of discount notes, coupon notes and bonds, and mortgage securities.

Market Value - the amount of which an instrument can be sold on a given date, prior to maturity.

<u>Money Market Mutual Fund</u> – are interest-bearing funds that invest in short-term investments so that the funds remain liquid and available to depositors. Such funds will normally include in their investment objectives the maintenance of a stable net asset value. The dollar-weighted average stated maturity of such funds is usually 60 days or less.

<u>Par Value</u> – the amount the collateral is worth if it's sold as face value.

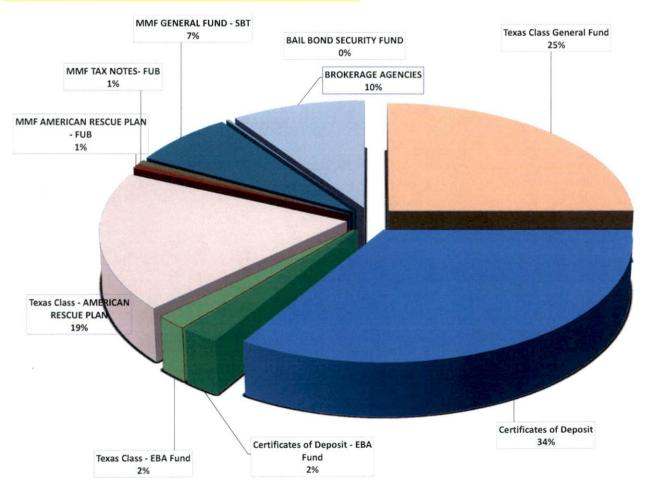
Repurchase Agreements (Repos) – are short-term agreements to purchase securities and then, at a specified time, sell them back to the original party at the same price. Repos are agreements, not instruments, and transactions are generally subject to a Master Repurchase Agreement that stipulates the rights and obligations of the parties involved. The securities delivered are considered collateral and are usually treasuries, agencies, or mortgages. A stated "Reporate" is the rate of interest that may be earned calculated on an actual-day month/360-day year basis.

<u>Treasury Bills</u> – are issued at a discount at an auction conducted by the Federal Reserve Bank. Bills may be issued in maturities of 3-months, 6-months, or 1-year. The difference between the face amount at maturity and the discounted amount paid by the investor is the income earned on the security. The market for treasury bills is the most active and most carefully watched sector in the world. Every other type of security trades at a basis spread over treasuries.

<u>Treasury Notes & Bonds</u> – are interest-bearing securities with a stated coupon rated issued at or near face value and redeemable at face value. Notes have maturities from 1 to 10 years and bonds have maturities from 10 to 30 years.

PORTFOLIO BY TYPE OF INVESTMENT ALLOCATION AS OF JANUARY 31, 2023

Texas Class General Fund	\$ 39,040,879.00
Certificates of Deposit	\$ 52,782,981.00
Certificates of Deposit - EBA Fund	\$ 3,563,958.00
Texas Class - EBA Fund	\$ 3,027,351.00
Texas Class - AMERICAN RESCUE PLAN	\$ 29,219,790.00
MMF AMERICAN RESCUE PLAN - FUB	\$ 821,652.00
MMF TAX NOTES- FUB	\$ 1,006,525.00
MMF GENERAL FUND - SBT	\$ 11,421,266.00
BAIL BOND SECURITY FUND	\$ 310,000.00
BROKERAGE AGENCIES	\$ 15,000,000.00
TOTAL	\$ 156,194,402.00



INTEREST RATES HISTORY BY MONTH AND YEAR

FIRST UNITED BANK ACCOUNTS

	2019	2020	2021	2022	2023
JAN	0.15%	0.25%	0.25%	0.25%	0.50%
FEB	0.15%	0.25%	0.25%	0.25%	
MAR	0.15%	0.25%	0.25%	0.25%	
APR	0.15%	0.25%	0.25%	0.25%	
MAY	0.15%	0.25%	0.25%	0.25%	
JUNE	0.17%	0.25%	0.25%	0.25%	
JULY	0.25%	0.25%	0.25%	0.25%	
AUG	0.25%	0.25%	0.25%	0.25%	
SEPT	0.25%	0.25%	0.25%	0.25%	
OCT	0.25%	0.25%	0.25%	0.25%	
NOV	0.25%	0.25%	0.25%	0.25%	
DEC	0.25%	0.25%	0.25%	0.25%	

FUB-MONEY MARKET FUND

	2019	2020	2021	2022	2023
JAN	0.25%	0.50%	0.50%	0.50%	2.78%
FEB	0.25%	0.50%	0.50%	0.50%	
MAR	0.25%	0.50%	0.50%	0.50%	
APR	0.25%	0.50%	0.50%	0.50%	
MAY	0.25%	0.50%	0.50%	0.50%	
JUNE	0.28%	0.50%	0.50%	0.50%	
JULY	0.70%	0.50%	0.50%	0.50%	
AUG	0.50%	0.50%	0.50%	0.50%	
SEPT	0.50%	0.50%	0.50%	0.50%	
OCT	0.50%	0.50%	0.50%	0.50%	
NOV	0.50%	0.50%	0.50%	0.50%	
DEC	0.50%	0.50%	0.50%	0.50%	

SCHERTZ BANK & TRUST MONEY MARKET FUND

	2019	2020	2021	2022	2023
JAN	1.76%	1.76%	1.00%	0.83%	3.04%
FEB	1.76%	1.76%	1.00%	0.75%	
MAR	1.76%	1.00%	1.00%	0.75%	
APR	1.76%	1.00%	1.00%	0.75%	
MAY	1.76%	1.00%	1.00%	0.75%	
JUNE	1.76%	1.00%	1.00%	0.75%	
JULY	1.76%	1.00%	1.00%	0.75%	
AUG	1.76%	1.00%	1.00%	0.75%	
SEPT	1.76%	1.00%	1.00%	0.75%	
OCT	1.76%	1.00%	1.00%	1.32%	
NOV	1.76%	1.00%	1.00%	2.02%	
DEC	1.76%	1.00%	1.00%	2.62%	

TEXAS CLASS INVESTMENT POOL

	2019	2020	2021	2022	2023
JAN	2.62%	1.85%	0.13%	0.09%	4.57%
FEB	2.63%	1.77%	0.10%	0.12%	
MAR	2.61%	1.47%	0.10%	0.28%	
APR	2.58%	1.10%	0.08%	0.47%	
MAY	2.56%	0.76%	0.07%	0.81%	
JUNE	2.50%	0.59%	0.06%	1.15%	
JULY	2.41%	0.45%	0.06%	1.63%	
AUG	2.28%	0.32%	0.05%	2.28%	
SEPT	2.20%	0.25%	0.04%	2.67%	
OCT	2.09%	0.17%	0.04%	3.22%	
NOV	1.94%	0.14%	0.05%	3.85%	
DEC	1.88%	0.13%	0.06%	4.32%	

INTEREST EARNINGS BY FUND VS ACTUAL FY 2022 / 2023

FUND	1000	OCT. 2022 NTEREST	NOV. 2022 INTEREST	1000	DEC. 2022 INTEREST	JAN. 2023 INTEREST	100000	OTAL INTEREST EAR-TO-DATE	ANNUAL BUDGET FY 22-23	D	YTD IFFERENCE
GF NON-DEPARTMENTAL											
100-409-330-7610	\$	121,346.28	\$ 145,483.81	\$	190,576.19	\$ 239,247.82	\$	696,654.10	\$ 700,000.00	\$	(3,345.90)
GF TAX ASSESSOR COLLECTOR 100-499-330-7610	\$	240.73	\$ 394.16	\$	12,484.26	\$ 3,294.86	\$	16,414.01	\$ 15,000.00	\$	1,414.01
ROAD & BRIDGE FUND 200-620-330-7610	\$	3,748.60	\$ 9,828.90	\$	16,980.55	\$ 31,411.39	\$	61,969.44	\$ 40,000.00	\$	21,969.44
JUVENILE PROBATION FUND											
325-672-330-7610	\$	257.54	\$ 146.37	\$	282.08	\$ 740.39	\$	1,426.38	\$ 3,000.00	1000	(1,573.62)
325-672-330-7611	\$	1.40	\$ 18.81	\$	12.08	\$ 30.27	\$	62.56	\$ 100.00	\$	(37.44)
326-672-330-7610	\$	7.49	\$ 9.34	\$	26.97	\$ 18.13	\$	61.93	\$ 75.00	\$	(13.07)
327-672-330-7610	\$	7.13	\$ 8.70	\$	24.49	\$ 16.08	\$	56.40	\$ 100.00	\$	(43.60)
CO. CLERK RECORDS ARCHIVE 411-100-330-7610	\$	612.26	\$ 369.90	\$	1,612.49	\$ 1,116.93	\$	3,711.58	\$ -	\$	3,711.58
HAVA FUND											
422-100-330-7610	\$	-	\$ -	\$	-	\$	\$	-	\$	\$	
CHILD WELFARE FUND 439-100-330-7610	\$	4.28	\$ 6.90	\$	15.92	\$ 19.36	\$	46.46	\$	\$	46.46
CO ATTY STATE FORFEITURE 446-100-330-7610	\$	64.96	\$ 60.92	\$	100.09	\$ 117.99	\$	343.96	\$ 1,000.00	\$	(656.04)
GENERAL FUND DEBT SERVICE 600-680-330-7610	\$	397.41	\$ 513.00	\$	1,466.59	\$ 6,974.54	\$	9,351.54	\$ 2,500.00	\$	6,851.54
TAX NOTE SERIES 2020 701-330-7610	\$	1,063.32	\$ 701.57	\$	1,720.53	\$ 2,468.62	\$	5,954.04	\$ -	\$	5,954.04
RECOVERY FUND 714-930-330-7610	\$	-	\$ -	\$	106,510.02	\$ 113,279.77	\$	219,789.79	\$ -	\$	219,789.79
JAIL COMMISSARY FUND 800-100-330-7610	\$	1,815.25	\$ 1,726.92	\$	158.49	\$ 212.78	\$	3,913.44	\$ 5,000.00	\$	(1,086.56)
EMPLOYEE BENEFIT FUND 850-698-330-7610	\$	1,563.10	\$ 10,039.23	\$	16,045.28	\$ 16,940.28	\$	44,587.89	\$ 35,000.00	\$	9,587.89
WORKERS' COMP FUND 855-699-330-7610	\$	1,312.85	\$ 1,240.22	\$	109.74	\$ 129.16	\$	2,791.97	\$ 4,000.00	\$	(1,208.03)
TOTAL INTEREST EARNED	5	132,442.60	\$170,548.75		\$348,125.77	\$416,018.37		\$1,067,135.49	\$ 805,775.00	\$	261,360.49

^{*}Interest earned includes all investment interest (both Texas Class and Certificates of Deposit) and interest earned on all demand deposit accounts and Money Market Fund accounts.

INVESTMENT REPORT Page 19

GENERAL LEDGER BANK RECONCILIATION BALANCES AS OF 1/31/2023

FIND	A COT II	933	FIRST UNI	TED	BANK	S	CHERTZ BANK	3/60	TXCLASS
FUND	ACCT#		ACCOUNTS	MC	NEY MARKET	M	ONEY MARKET		ACCOUNTS
ADULT PROBATION ACCONT	XX5250	\$	493,903.53						
FIRST UNITED GENERAL FUND	XX3313	\$	3,981,960.02						
PAYROLL ACCT.	XX4824	\$	613,262.76						
JUVENILE PROBATION	XX2308	\$	736,703.12						
SHERIFF'S FORFEITURE	XX4867	\$	191,727.44						
STATE FORFEITURE PROCEEDS PCT 1	XX0298	\$	3,210.66						
STATE FORFEITURE PROCEEDS PCT 3	XX3844	\$	1,788.69						
FIRST UNITED EMPLOYEE BENEFIT	XX4645	\$	312,945.79						
FSA-AFLAC	XX2748	\$	88,535.64						
TAX NOTE SERIES 2020	XX4750	\$	289,621.43						
JURY FUND	XX6317	\$	270.91						
CHILD PROTECTION	XX4832	\$	45,606.95						
BAIL BOND SECURITY	XX6475	\$	164,644.02						
INVESTMENT ACCOUNT	XX7229								
ADULT PROBATION MMF	XXX258			\$	624,259.78				
TAX NOTE SERIES 2020 MMF	XX5171			\$	1,006,524.90				
JUVENILE PROBATION MMF	XX6266			\$	156,369.04				
AMERICAN RESCUE PLAN	XX1797			\$	821,651.76				
SBT MMF GENERAL FUND	XXX697				***************************************	\$	11,421,266.33		
TXCLASS EMPLOYEE BENEFIT MMF	XX0005							\$	3,027,350.78
TXCLASS GENERAL FUND	XX0002							\$	39,040,879.27
TXCLASS ARP	XX0004							\$	29,219,789.79
TOTAL CASH BALANCES		\$	6,924,180.96	\$	2,608,805.48	S	11,421,266.33	\$	71,288,019.84
		GEI	NERAL LEDGER BA	NK E	BALANCES				
		AS	OF 1/31/23			\$	92,242,272.61		

GUADALUPE COUNTY, TEXAS CERTIFICATE OF DEPOSITS PORTFOLIO

JANUARY 1, 2023 THROUGH JANUARY 31, 2023

FUND	FUND NAME	ACCOUNT NUMBER	ISSUER	1	PAR AMOUNT	RATE	PURCHASE DATE	MATURITY DATE	The Young St.	EREST PAID WARY 2023	M	ARKET VALUE	SAFEKEEPING LOCATION
100	GENERAL FUND	XXXX879	FIRST UNTIED BANK	\$	3,021,066.37	2.81%	09/01/22	06/01/24	\$	7,210.01	\$	3,028,276.38	TEXAS INDEPENDENT BANK & FHL BANK
100	GENERAL FUND	XXXX753	FIRST UNTIED BANK	\$	5,069,330.17	1.66%	02/08/22	02/08/23	\$	7,147.06	\$	5,076,477.23	TEXAS INDEPENDENT BANK & FHL BANK
100	GENERAL FUND	XXXX856	FIRST UNTIED BANK	\$	2,059,027.66	1.66%	03/02/21	03/02/23	\$	2,902.95	\$	2,061,930.61	TEXAS INDEPENDENT BANK & FHL BANK
100	GENERAL FUND	XXXX809	FIRST UNTIED BANK	\$	2,056,035.43	1.66%	04/29/21	04/29/23	\$	2,898.73	\$	2,058,934.16	TEXAS INDEPENDENT BANK & FHL BANK
100	GENERAL FUND	XXXX761	FIRST UNTIED BANK	\$	5,069,330.17	1.66%	02/08/22	08/08/23	\$	7,147.06	\$	5,076,477.23	TEXAS INDEPENDENT BANK & FHL BANK
100	GENERAL FUND	XXXX788	FIRST UNTIED BANK	\$	5,069,330.17	1.66%	02/08/22	02/08/24	\$	7,147.06	\$	5,076,477.23	TEXAS INDEPENDENT BANK & FHL BANK
100	GENERAL FUND	XXXX876	FIRST UNTIED BANK	\$	5,062,882.97	1.66%	03/09/22	03/09/24	\$	7,137.97	\$	5,070,020.94	TEXAS INDEPENDENT BANK & FHL BANK
100	GENERAL FUND	XXXX099	MARION STATE BANK	\$	2,200,305.00	1.75%	05/10/22	05/10/24	\$	3,272.67	\$	2,203,577.67	FROST BANK
100	GENERAL FUND	XXXX378	MARION STATE BANK	\$	1,176,008.47	1.25%	08/05/09	02/05/23	\$	1,249.14	\$	1,177,257.61	FROST BANK
100	GENERAL FUND	XXXX147	MARION STATE BANK	\$	2,733,266.33	1.60%	02/17/19	02/17/23	\$	3,716.69	\$	2,736,983.02	FROST BANK
100	GENERAL FUND	XXXX016	SCHERTZ STATE BANK & TRUST	\$	2,014,210.96	2.85%	09/08/22	09/08/23	\$	4,909.26	\$	2,019,120.22	FEDERAL HOME & LOAN BANK
100	GENERAL FUND	XXXX017	SCHERTZ STATE BANK & TRUST	\$	2,014,210.96	2.85%	09/08/22	09/08/24	\$	4,909.26	\$	2,019,120.22	FEDERAL HOME & LOAN BANK
100	GENERAL FUND	XXXX018	SCHERTZ STATE BANK & TRUST	\$	2,014,210.96	2.85%	09/08/22	03/08/24	\$	4,909.26	\$	2,019,120.22	FEDERAL HOME & LOAN BANK
100	GENERAL FUND	XXXX498	SCHERTZ STATE BANK & TRUST	\$	3,153,583.90	2.10%	09/02/21	03/02/23	\$	5,624.61	\$	3,159,208.51	FEDERAL HOME & LOAN BANK
100	GENERAL FUND	XXXX128	SCHERTZ STATE BANK & TRUST	\$	5,000,000.00	4.85%	01/26/23	01/26/24	\$		\$	5,000,000.00	FEDERAL HOME & LOAN BANK
100	GENERAL FUND	XXXX129	SCHERTZ STATE BANK & TRUST	\$	5,000,000.00	4.90%	01/26/23	01/26/25	\$	-	\$	5,000,000.00	FEDERAL HOME & LOAN BANK
850	EMPLOYEE BENEFITS	XXXX906	FIRST UNTIED BANK	\$	2,025,153.19	1.66%	03/09/22	03/09/23	\$	2,855.19	\$	2,028,008.38	FEDERAL HOME & LOAN FIRST
850	EMPLOYEE BENEFITS	XXXX714	FIRST UNTIED BANK	\$	1,533,774.23	1.67%	08/03/21	08/03/23	\$	2,175.44	\$		FEDERAL HOME & LOAN FIRST
COM	BINED FUND TOTALS			\$:	56,271,726.94				\$	75,212,36	\$	56.346.939.30	

NEW CERTIFICATE OF DEPOSITS

GUADALUPE COUNTY AGENCY PORTFOLIO ENDING JANUARY 31, 2023

Issuer		Principal	Cusip Number	Settlement Date	Coupon Yield	Maturity Date	Interest Pays	Next Call Date	Beginning Market Value	Interest F	aid	Withdrawals	Proce	es es	(1) Net Cha Portfo			ng Market Value
FEDERAL HOME LN MTG CORP	\$	1,500,000.00	3134GY3M2	11/28/2022	5.150%	8/28/2025	SEMI ANNUALLY	08/28/23	\$ 1,501,710.00	\$	- :	5 -	s	4	\$ (3,	240.00) \$;	1,498,470.00
FEDERAL HOME LN MTG CORP	\$	2,000,000.00	3134GY3P5	11/28/2022	5.125%	11/22/2024	SEMI ANNUALLY	11/22/23	\$ 2,003,020.00	\$	- :	-	\$	-	\$ (5,	940.00)	3	1,997,080.00
FEDERAL HOME LN MTG CORP	\$	1,500,000.00	3134GY3X8	11/30/2022	5.100%	8/30/2024	SEMI ANNUALLY	08/30/23	\$ 1,500,510.00	\$	-	-	\$	-	\$ (2,	970.00)	•	1,497,540.00
FEDERAL HOME LOAN BANKS	\$	2,000,000.00	3130AUL85	1/27/2023	5.000%	1/27/2026	S/A	07/27/23	\$ 2,000,000.00	\$	-	-	\$	(6.95)	\$ (3,	420.00)	5	1,996,580.00
FEDERAL HOME LOAN BANKS	\$	2,000,000.00	3130AULF9	1/30/2023	5.050%	1/28/2025	S/A	04/28/23	\$ 2,000,000.00	\$	-	-	\$	(6.95)	\$ 3,	620.00	\$	2,003,620.00
FEDERAL HOME LN MTG CORP	\$	3,000,000.00	3134GYEJ7	1/30/2023	5.000%	1/28/2025	S/A	07/28/23	\$ 3,000,000.00	\$	-	-	\$	(6.95)	\$ 3,	120.00	\$	3,003,120.00
FEDERAL NATL MTG ASSN	\$	3,000,000.00	3135GAEC1	1/27/2023	5.150%	1/27/2026	S/A	07/27/23	\$ 3,000,000.00	\$	-		\$	(6.95)	\$	990.00	\$	3,000,990.00
Total Agencies as of 11/30/2022:	\$ 1	5,000,000.00	EURO IN IN						\$ 15,005,240.00	\$			\$	-	\$ (7,	840.00)	,	14,997,400.00
Write-Off / Credit Hilltop Safekeepin	ng			1/27/2023									\$	(27.80)				
TOTAL PORTFOLIO HOLDINGS	\$ 1	5,000,000.00							\$ 15,005,240.00	\$			\$	•	\$ (7,	840.00)	\$	14,997,400.00

Processing fees of \$27.80 credited back to account by Hilltop Safekeeping.

MARKET VALUE - BOOK VALUE =	\$ 2,600.00
WOUTHER PRODUCTION	 2,000.00

⁽¹⁾ Net Chang in Portfolio is the difference between the ending account value and beginning account value after activity.

Guadalupe County Texas Class Account Statement January 01, 2023 - January 31, 2023

Account Number	Account Name	Investor ID	Beginning Balance			Contributions		Withdrawals		Ending Balance		Income Earned for Period	
TX-XX-XX21-XX02 TX-XX-XX21-XX04 TX-XX-XX21-XX05	GENERAL ACCOUNT American Rescue Plan Account Employee Benefit Account	TX-XX-XX21 TX-XX-XX21 TX-XX-XX21	\$ \$ \$	42,471,339.89 29,106,510.02 3,015,614.32	0.00	18,511,938.46 - -	\$ \$	25,500,000.00		35,657,562.78 29,219,789.79 3,027,350.78	\$	174,284.43 113,279.77 11,736.46	
Total Average Yield for the Period 4.5742%			\$	74,593,464.23	\$	18,511,938.46	\$	25,500,000.00	\$	67,904,703.35	\$	299,300.66	